RESEARCH ARTICLE

6927691

AMERICAN JOURNAL OF BIOLOGICAL ANTHROPOLOGY WILLEY

Risk perception and terrestriality in primates: A quasi-experiment through habituation of chacma baboons (*Papio ursinus*) in Gorongosa National Park, Mozambique

Philippa Hammond ¹ 💿	Lynn Lewis-Bevan ²	Dora Biro ^{2,3}	Susana Carvalho ^{1,4,5}
---------------------------------	-------------------------------	--------------------------	----------------------------------

¹Primate Models for Behavioural Evolution Lab, School of Anthropology and Museum Ethnography, University of Oxford, Oxford, UK

²Department of Zoology, University of Oxford, Oxford, UK

³Department of Brain and Cognitive Sciences, University of Rochester, Rochester, New York, USA

⁴Paleo-Primate Project, Gorongosa National Park, Gorongosa, Sofala, Mozambique

⁵Interdisciplinary Center for Archaeology and Evolution of Human Behaviour (ICArEHB), Universidade do Algarve, Faro, Portugal

Correspondence

Philippa Hammond, Primate Models for Behavioural Evolution Lab, School of Anthropology and Museum Ethnography, University of Oxford, School of Anthropology and Museum Ethnography, Oxford, UK. Email: philippa.hammond@anthro.ox.ac.uk

Funding information

Economic and Social Research Council, Grant/ Award Numbers: ES/P000649/1, P000649; Leverhulme Trust, Grant/Award Number: PLP-2016-114; Oxford Natural Motion Scholarship, Grant/Award Number: SFF1718_OGSMF-NMZ 1123204

Abstract

Objectives: Habituation is a common pre-requisite for studying noncaptive primates. Details and quantitative reporting on this process are often overlooked but are useful for measuring human impact on animal behavior, especially when comparing studies across time or sites. During habituation, perceived risk of a stimulus—human observers—is assumed to decline with repeated exposure to that stimulus. We use habituation as a quasi-experiment to study the landscape of fear, exploring relation-ships between actual risk, perceived risk, mediating environmental variables, and behavioral correlates.

Materials and Methods: We recorded vocalizations and observer-directed vigilance as indicators of perceived risk during habituation of two troops of chacma baboons (*Papio ursinus*) in Gorongosa National Park, Mozambique. Here, we model changes in these variables as a function of habituation time, troop, time of day, and habitat features. We also model the relationship between each of the anti-predator behaviors and ground-use, exploring whether they predict greater terrestriality in the baboons.

Results: In both troops, vocalization rates and observer-directed vigilance declined with cumulative exposure to observers, but were heightened later in the day and in denser habitat types. We found that terrestrial activity was negatively related to levels of both vocalizations and observer-directed vigilance.

Discussion: This study provides a quantitative assessment of the impact of human observation on primate behavior and highlights environmental variables that influence anti-predator behaviors, perhaps indicating heightened perception of risk. The relationship between perceived risk and terrestriality is significant for understanding the evolution of this rare trait in primates.

KEYWORDS

baboons, landscape of fear, primate habituation, risk perception, terrestriality

This is an open access article under the terms of the Creative Commons Attribution License, which permits use, distribution and reproduction in any medium, provided the original work is properly cited.

© 2022 The Authors. American Journal of Biological Anthropology published by Wiley Periodicals LLC.

1 | INTRODUCTION

Habituation is the period and process by which researchers accustom focal individuals or groups of wild animals to their presence, until the animals treat the observers as neutral stimuli in their habitat (Tutin & Fernandez, 1991). Although common practice in ethology, habituation is often viewed simply as a means to an end; namely, the collection of naturalistic data. Details about the process are thus underreported and studies rarely quantify the time taken for specific effects of observer presence on animal behavior to either plateau or disappear (Allan et al., 2020; Samuni et al., 2014; Williamson & Feistner, 2003).

Amongst primates, common initial reactions to the presence of humans include vocalizations, vigilance, threatening displays, and retreat, but the intensity of such responses decreases across repeated encounters with observers (Jack et al., 2008; Johns, 1996; McLennan & Hill, 2010; Schaller, 1962; Williamson & Feistner, 2003). The few published accounts of habituation indicate that great apes take at least 2-5 years to habituate to human presence (Williamson & Feistner, 2003). whilst "opportunistic" generalist taxa, such as Papio and Macaca, are thought to habituate to researchers comparatively guickly. However, even within the Papio genus there have been a range of habituation times reported-from 5 months to 2 years (Barton & Whiten, 1993; Cowlishaw, 1997b; Kummer, 1997; Noser & Byrne, 2007). This is convoluted further by the lack of a clear working definition for "habituated" primates, and the range in strategies and intensity of habituation efforts. Additionally, a recent study highlights that habituation does not occur at the same rate across groups but is influenced by each individual's tolerance of human presence (Allan et al., 2020).

Greater use of quantitative measures of habituation is thus needed to account for potential observer effects in behavioral studies, and to facilitate standardized comparison of behavioral and fitness data across studies and field sites. This is because animals may forego fitness-enhancing activities such as foraging, mate-seeking, or grooming to engage in observer-directed behaviors such as vocalization or vigilance (Frid & Dill, 2002).

Human presence has also been linked to both proximate and more long-lasting changes in primates' substrate use. Unhabituated primates often retreat from terrestrial observers into—or higher into trees (Johns, 1996; van Schaik et al., 1983), and comparisons across field studies demonstrate longer-term effects: habituated groups of primates exhibit more frequent and varied use of the ground than less habituated groups of the same species (*Ateles* spp.: Campbell et al., 2005; *Brachyteles hypoxanthus*: Mourthé et al., 2007). At its extreme, habituation shields primates from exposure to predators who avoid humans (e.g., leopards: Isbell & Young, 1993), which can inflate primate activity on or near the ground when humans are present (*Cercopithecus mitis erythrarcus*: Nowak et al., 2014). These examples highlight why observer-effects—on unhabituated through to wellhabituated animals—must be understood, quantified, and incorporated into analyses of naturalistic behavior.

Quantitative monitoring of habituation also sheds light on adaptations to risk more generally. This is because predators evoke responses, trade-offs, and changes to substrate-use in primates, similar to those described above (Campbell et al., 2005; Cowlishaw, 1997b; Lima, 1998; Mourthé et al., 2007; Souza-Alves et al., 2019). The term "landscape of fear" (Laundré et al., 2001) has been widely adopted in the study of predator-prey dynamics but its definition has remained ambiguous, largely due to conflation of patterns of actual risk, perceived risk, and behavioral responses to perceived risk. This ambiguity results in the use of unsuitable proxies and circular inferences about risk and response, and inhibits nuanced exploration of the mechanisms linking the two (Gaynor et al., 2019). Landscapes of fear have been defined variously as (1) the mapped physical environment, (2) spatial variation in actual predation risk, or (3) spatial patterns in antipredator behaviors. Gaynor et al. (2019) propose a framework in which these are three distinct, measurable landscapes, related in nonlinear ways and linked by the true landscape of fear: a fourth distinct layer representing spatial variation in risk perception.

These are important distinctions for exploring how ecological factors mediate predator-prev dynamics. For instance, habitat structure is reported to affect risk-invoked behaviors in many prey species (Atuo & O'Connell, 2017; Gorini et al., 2011), including primates (Coleman & Hill, 2014; Enstam & Isbell, 2002, 2004; Hill & Weingrill, 2007). However, habitat could influence the cognitive experience of risk perception in several different ways. First, due to predators' habitat preferences or hunting techniques (ambush or cursorial), encounters between predators and prey are more likely in certain habitats and at certain times. Thus, prey might perceive greater risk in these areas and times, based on past experience. Second, habitat features such as low visibility reduce the probability of detecting predators, perhaps heightening perceived risk in certain habitats regardless of actual predator presence. And third, habitat features such as tree density might either aid or prevent primates escaping from predators, with these opportunities for risk mitigation altering the level of perceived risk that they experience (Hill & Weingrill, 2007).

For example, baboons' reported avoidance of areas with denser vegetation (Cowlishaw, 1997b; Hill & Weingrill, 2007; Rasmussen, 1983) might demonstrate a straightforward relationship between actual predation risk and prey response if predators are more prevalent or likely to attack in such habitats. However, even if predators are not actually present or concentrated in tall grass or wooded vegetation, it is argued that primates display heightened antipredator behaviors in such areas because reduced visibility increases the perception of risk in denser habitats (Altmann & Altmann, 1970; Cowlishaw, 1997b; Hill & Weingrill, 2007; Rasmussen, 1983). On the other hand, trees can provide refuge from predation and vantage points from which to detect terrestrial predators. Patas monkeys (*Erythrocebus patas*) were found to use taller-thanaverage trees to scan their surroundings and, despite predators being present across the landscape, made most successful predator detections from within these "tall habitats" (Enstam & Isbell, 2004).

Furthermore, the same risk stimulus—a mammalian predator alarm call—has been shown to evoke different antipredator responses depending on the habitat structure in which it is heard during playback experiments. Vervet monkeys (*Chlorocebus pygerythrus*) switched between arboreal and terrestrial escape strategies when they heard

50 WILEY BIOLOGICAL ANTHROPOLOGY

the same call in different environments (Enstam & Isbell, 2002). This behavioral flexibility is also demonstrated in a study where vervet monkeys reduced their levels of vigilance in areas that became more open after a fire (Jaffe & Isbell, 2009). These examples highlight the varied and nonlinear effects that vegetation might have on risk perception, and demonstrate that primates employ a range of flexible and compensatory behaviors to minimize their exposure to risk in the environment.

Measuring variation in actual predation risk across an environment is difficult, due to the elusiveness of carnivores, and the fact that their distribution and density across the landscape changes with time of day, season, and availability of prey and water. This makes it hard to untangle the contributing roles of actual risk and external ecological factors to prey animals' perception of risk. Habituation provides a quasi-experimental setting in which focal animals are repeatedly exposed to the same risk stimulus (the presence of human observers) across time and habitat types. This provides an opportunity to elucidate the proximate effects of risk on behavior, as well as mediating effects of temporal and ecological factors on this relationship (Cowlishaw, 1997a; Frid & Dill, 2002; van Schaik et al., 1983).

Based on the assumption that perceived risk of humans declines with habituation, our study measures changes in (a) vocalization rates and (b) observer-directed vigilance during primate habituation, and tests how each of these response variables is affected by ecological and temporal factors. We also test whether prevalence of these antipredator behaviors predicts levels of terrestrial behavior in baboons.

METHODS 2

2.1 Study site and species

Gorongosa National Park (-18.96°, 34.36°), Mozambique, lies at the southern end of the East African Rift System (EARS). It is composed of approximately 4000 km² of heterogeneous habitats (Bouley et al., 2018; Stalmans & Beilfuss, 2008; Tinley, 1977) and is inhabited by over 200 troops of chacma baboons (Stalmans et al., 2018). Two focal troops were followed during this study: the Woodland Troop (WT) and the Floodplain Troop (FT), composed of 88 and 37 individuals respectively, based on counts at the end of the study period. As the names suggest, WT ranges predominantly in an Acacia-Combretum savannah woodland, while FT ranges predominantly in floodplain grasslands, although they return to riverine sleep sites with more tree coverage. The baboons forage on a range of fruits, seeds, and foliage, as well as grass, rhizomes, and insects. Occasionally, individuals in both troops were also observed hunting and eating small vertebrates such as young antelope, warthogs, and ducklings.

Civil war in Mozambique between 1977 and 1992 decimated wildlife in the park; populations of large herbivorous mammals declined by >90%, and apex predators were almost completely lost from the landscape (Daskin et al., 2016). Before the war, leopard (Panthera pardus) and lion (Panthera leo) were abundant in the park,

and wild dog (Lycaon pictus) and spotted hyena (Crocuta crocuta) were present in smaller numbers (Tinley, 1977). A small and slowly growing lion population survived the war (Bouley et al., 2018) but the other three carnivore species were not seen in the park until a single leopard sighting in April 2018, and the reintroduction of a pack of wild dogs to the park in June 2018 (Atkins et al., 2019).

Reduced predation pressure since the war has facilitated rapid growth of several mammal populations, including baboons (Atkins et al., 2019), and the troops in this study have had limited exposure to large mammalian carnivores. As this study marks the first primatological research in the park, the troops had also experienced minimal exposure to humans-especially humans on foot and off-road-prior to the start of our data collection.

2.2 Data collection

We collected data during day follows in which each focal troop was followed by one researcher and one park ranger between the hours of 06:00 and 18:00 (although logistical constraints often limited this period to between 07:00 and 17:00, especially for FT). These follows began in April 2018 for WT and May 2018 for FT, and ended in November 2018 for both troops due to park closure in the wet season. Throughout follows, we attempted to remain as close to the troops as possible without eliciting obvious fleeing behavior. We used handheld GPS devices (Garmin Oregon 700 and Garmin Map64) to record tracks of the daily follow routes, and customized applications on Apple iPads to collect time-stamped activity and habitat data.

The Animal Behavior Pro application (University of Kent, 2012) was used to conduct all-occurrence vocalization sampling for 5 min every 30 min throughout the day. We logged every vocalization heard during the sample as a "Bark," "Grunt," "Copulation Call," or "Contact Call." As the clearest indicators of external risk (Fischer et al., 2001), only barks are included in the analyses below. There is a risk that some contact calls might have been included in the "bark" category, as they are not always easy to distinguish from one another, and acoustic analyses suggest there is a graded variation of vocalizations between tonal contact calls and harsher alarm barks (Fischer et al., 2001). While we expect human presence to have an effect on alarm barks over time (declining with habituation), we would not expect it to influence the frequency of contact calls between baboons. However, potential impacts of both habitat and time of day on contact calls will be addressed in the discussion. To account for troop size, vocalization data from WT and FT were divided by 80 and 30, respectively, producing troop-adjusted vocalization rates.

The Animal Observer application (Dian Fossey Gorilla Fund International, 2012) was used to conduct activity scan samples every 30 min during follows until the September 14, 2018 and every 15 min after that date. As our analyses examine the probability of a behavior occurring per scan, this change in frequency should not affect our results. Scans were always conducted from left to right to minimize the chances of bias toward attention-catching behaviors, and were

AMERICAN JOURNAL OF BIOLOGY $WILEY^{\perp}$

conducted within a 5-min limit. During scans, we logged the activity, vigilance-state, and position (on or above the ground) of every monkey in view of the observer. Defining vigilance has proved problematic in primatology (Allan & Hill, 2018). To reduce ambiguity, vigilance was coded at the individual level as "looking directly at the observer during scan", or "not looking directly at the observer during scan". Individuals for whom vigilance-state was unknown were excluded from the analyses below. Terrestriality was coded according to the position of each individual baboon during scans; those on the ground were coded as "terrestrial," and those positioned on raised objects (such as rocks or fallen logs) or in trees were coded as "not terrestrial."

Habitat type and average height of ground cover were also recorded at the start of each scan, using the same application. For the analyses below, habitat type is coded as "More than 10% tree coverage," "Less than 10% tree coverage," or "Water." The 10% tree coverage threshold was chosen to distinguish habitats in which the lack of trees is likely to dictate terrestriality. "Water" includes large pans or riverbanks and was included as a separate habitat type due to increased vulnerability of baboons whilst drinking and the potential risks of encountering other animals at major water sources. Estimations of the height of ground cover were coded as "Low" (under 0.5 m tall) or "High" (over 0.5 m tall), based on the approximate shoulder height of a female chacma baboon, to account for potential effects of ground cover on visibility. Examples of habitat type combinations are shown in Figure 1. Time-stamped data were coded categorically as "AM" (06:00-09:59), "MID" (10:00-13:59), or "PM" (14:00-17:59).

2.3 | Statistical analyses

We began by running generalized linear models (GLMs) to determine whether (a) vocalization rates and (b) the probability of observerdirected vigilance changed over cumulative habituation time, measured in full follow days (>6 h data collection). We then tested whether these antipredator behaviors were significantly related to substrate-use by baboons. All models were fitted in R v4.0.2 and we used likelihood ratio tests (LRTs) and the drop1 function from the "stats" package to select models (R Core Team, 2020). Maps and graphs were produced using the "sf" (Pebesma, 2018), "ggmap" (Kahle & Wickham, 2013), and "ggplot2" (Wickham, 2009) packages in R.

2.4 | Vocalizations and vigilance models

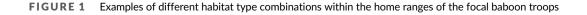
2.4.1 | Vocalizations

Due to zero-inflation in the vocalization data we used a hurdle model to explore changes in vocalization rates over habituation time. First, we fitted a GLM with a binomial error distribution and a logit link function to model binary data, classified as "at least one bark" (1) or "no barks" (0) during a scan. Then we fitted a GLM with a gamma distribution and a log link function to all non-zero data to model bark rate as a continuous response. Predictions from each model were multiplied together to fit the final model.

Gand core role.

Less than 10% tree coverage

More than 10% tree coverage



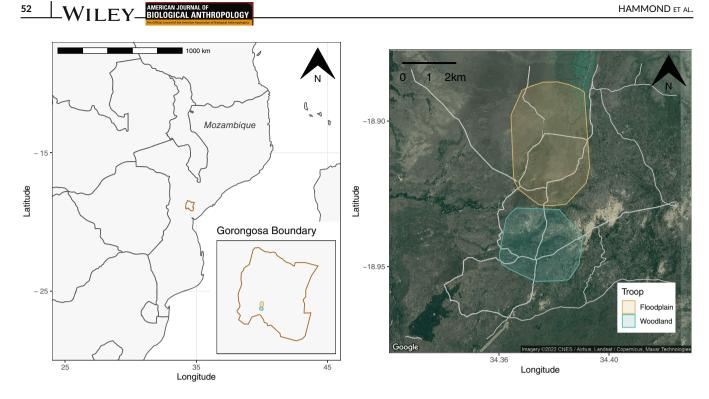


FIGURE 2 Map showing the location of Gorongosa National Park in Mozambique (left) with home ranges of the two focal troops highlighted within the park (inset) and shown as 95% minimum convex polygons overlaid upon roads (gray lines) and satellite imagery of vegetation within the park (right)

	(A) Vocalization models			(B) Vigilance model		
	(i) Binomial		(ii) Gamma		Binomial	
	LRT	р	AIC scaled dev.	р	LRT	р
Day Number	65.97	< 0.001***	128.13	< 0.001***	680.70	< 0.001***
Troop	412.30	< 0.001***	7.34	0.01**	540.12	< 0.001***
Diel	21.18	< 0.001***	9.93	0.01**	27.30	< 0.001***
Habitat*Cover	8.31	0.02*	1.14	0.57	52.51	< 0.001***

TABLE 1Results of likelihood ratiotests for GLMs modeling (A) vocalization(i) probability and (ii) rates, and (B)observer-directed vigilance probabilityover habituation time, and across troops,habitat types, and times of day.

Note: Asterisks indicate statistical significance of *p*-values (* = < 0.05, ** = < 0.01, *** = < 0.001).

2.4.2 | Observer-directed vigilance

We used a binomial GLM with a logit link function to model the occurrence of observer-directed vigilance over habituation time. As described above, this was coded as a binary variable, with individuals classified as "looking directly at the observer during scan" (1), or "not looking directly at the observer during scan" (0).

2.4.3 | Terrestriality models

Using the response variables from the models described above, we ran binomial GLMs with logit link functions to model the effects of (a) vocalization rates and (b) the likelihood of observer-directed vigilance, on occurrence of terrestrial behavior. Terrestriality was coded as a binary variable at the individual level; "terrestrial" (1) or "not terrestrial" (0).

2.4.4 | Fixed effects

To account for potential intertroop differences, we included "Troop" as a fixed variable in all models described above. We also included time of day ("Diel"), habitat type ("Habitat"), and height of ground cover ("Cover") as fixed explanatory variables, with an interaction between Habitat and Cover as both are vegetation features. All were chosen for their ecological significance in mediating anti-predator responses.

2.5 | Ethical note

This work was carried out with ethical clearance from Oxford University (APA/1/5/ACER/23Jan2018) and from the Ministry of Tourism and the Gorongosa Restoration Project in Mozambique (permit numbers PNG/DSCi/C114/2018 and PNG/DSCi/C93/2018). All data **TABLE 2**Results from GLMs showing the effects of habituationtime and fixed variables on (A) (i) Probability of vocalizations, (ii) ratesof vocalizations, and (B) probability of observer-directed vigilance bybaboons

(A-i) Vocalizations: Binomial (Intercept) 1.81 0.17 < 0.001*** Day Number -0.01 0.00 < 0.001*** Troop: Floodplain -2.62 0.14 < 0.001*** Diel: MID -0.18 0.12 0.13 Diel: PM 0.30 0.13 0.02* Habitat: Open -0.75 0.15 < 0.001*** Habitat: Water -0.18 0.14 0.19 Cover: High 0.41 0.14 < 0.003** Habitat: Water *Cover: High 0.15 0.39 0.70 (A-ii) Vocalizations: Gamma (11 < 0.001*** Intercept) 1.12 0.11 < 0.001*** Day Number -0.01 0.00 < 0.001*** Troop: Floodplain -0.34 0.12 < 0.001*** Diel: MID -0.15 0.09 0.93 Habitat: Open 0.00 0.12 0.98 Habitat: Water 0.13 0.01 0.07 Cover: High 0.04 0.09 0.33 Habitat: Water*Cover: High 0.17 0.	GLM	Estimate	Std. error	р
Day Number -0.01 0.00 < 0.001*** Troop: Floodplain -2.62 0.14 < 0.001***	(A-i) Vocalizations: Binomial			
Troop: Floodplain -2.62 0.14 < 0.001*** Diel: MID -0.18 0.12 0.13 Diel: PM 0.30 0.13 0.02* Habitat: Open -0.75 0.15 < 0.001***	(Intercept)	1.81	0.17	< 0.001***
Diel: MID-0.180.120.13Diel: PM0.300.130.02*Habitat: Open-0.750.15< 0.001***	Day Number	-0.01	0.00	< 0.001***
Diel: PM0.300.130.02*Habitat: Open-0.750.15< 0.001***	Troop: Floodplain	-2.62	0.14	< 0.001***
Item Item Item Item Item Habitat: Open -0.75 0.15 < 0.001***	Diel: MID	-0.18	0.12	0.13
Habitat: Water-0.180.140.19Cover: High0.410.14< 0.003**	Diel: PM	0.30	0.13	0.02*
Cover: High 0.41 0.14 < 0.003** Habitat: Open*Cover: High 0.73 0.25 < 0.004**	Habitat: Open	-0.75	0.15	< 0.001***
Habitat: Open*Cover: High0.730.25< 0.004**Habitat: Water*Cover: High0.150.390.70(A-ii) Vocalizations: Gamma(Intercept)1.120.11< 0.001***	Habitat: Water	-0.18	0.14	0.19
Habitat: Water*Cover: High0.150.390.70(A-ii) Vocalizations: Gamma(Intercept)1.120.11< 0.001***	Cover: High	0.41	0.14	< 0.003**
(A-ii) Vocalizations: Gamma Internet i	Habitat: Open*Cover: High	0.73	0.25	< 0.004**
(Intercept)1.120.11< 0.001***Day Number-0.010.00< 0.001***	Habitat: Water*Cover: High	0.15	0.39	0.70
Day Number -0.01 0.00 < 0.001*** Troop: Floodplain -0.34 0.12 < 0.001***	(A-ii) Vocalizations: Gamma			
Troop: Floodplain -0.34 0.12 < 0.001*** Diel: MID -0.15 0.09 0.09 Diel: PM 0.08 0.09 0.37 Habitat: Open 0.00 0.12 0.98 Habitat: Water 0.18 0.10 0.07 Cover: High 0.06 0.09 0.53 Habitat: Open*Cover: High 0.17 0.21 0.42 Habitat: Water*Cover: High -0.23 0.38 0.54 (B) Vigilance 0.01 0.09 0.93 Day Number -0.03 0.00 < 0.001***	(Intercept)	1.12	0.11	< 0.001***
Diel: MID -0.15 0.09 0.09 Diel: PM 0.08 0.09 0.37 Habitat: Open 0.00 0.12 0.98 Habitat: Water 0.18 0.10 0.07 Cover: High 0.06 0.09 0.53 Habitat: Open*Cover: High 0.17 0.21 0.42 Habitat: Water*Cover: High -0.23 0.38 0.54 (B) Vigilance 0.01 0.09 0.93 Inarce 0.01 0.09 0.93 Day Number -0.03 0.00 < 0.001***	Day Number	-0.01	0.00	< 0.001***
Diel: PM 0.08 0.09 0.37 Habitat: Open 0.00 0.12 0.98 Habitat: Water 0.18 0.10 0.07 Cover: High 0.06 0.09 0.53 Habitat: Open*Cover: High 0.17 0.21 0.42 Habitat: Water*Cover: High -0.23 0.38 0.54 (B) Vigilance (Intercept) 0.01 0.09 0.93 Day Number -0.03 0.00 < 0.001***	Troop: Floodplain	-0.34	0.12	< 0.001***
Habitat: Open 0.00 0.12 0.98 Habitat: Water 0.18 0.10 0.07 Cover: High 0.06 0.09 0.53 Habitat: Open*Cover: High 0.17 0.21 0.42 Habitat: Water*Cover: High -0.23 0.38 0.54 (B) Vigilance 0.01 0.09 0.93 Day Number -0.03 0.00 < 0.001***	Diel: MID	-0.15	0.09	0.09
Habitat: Water 0.18 0.10 0.07 Cover: High 0.06 0.09 0.53 Habitat: Open*Cover: High 0.17 0.21 0.42 Habitat: Water*Cover: High -0.23 0.38 0.54 (B) Vigilance (Intercept) 0.01 0.09 0.93 Day Number -0.03 0.00 < 0.001***	Diel: PM	0.08	0.09	0.37
Cover: High 0.06 0.09 0.53 Habitat: Open*Cover: High 0.17 0.21 0.42 Habitat: Water*Cover: High -0.23 0.38 0.54 (B) Vigilance (Intercept) 0.01 0.09 0.93 Day Number -0.03 0.00 < 0.001***	Habitat: Open	0.00	0.12	0.98
Habitat: Open*Cover: High0.170.210.42Habitat: Water*Cover: High-0.230.380.54(B) Vigilance0.010.090.93(Intercept)0.010.090.93Day Number-0.030.00< 0.001***	Habitat: Water	0.18	0.10	0.07
Habitat: Water*Cover: High -0.23 0.38 0.54 (B) Vigilance 0.01 0.09 0.93 (Intercept) 0.01 0.09 0.93 Day Number -0.03 0.00 < 0.001***	Cover: High	0.06	0.09	0.53
(B) Vigilance 0.01 0.09 0.93 (Intercept) 0.01 0.09 0.93 Day Number -0.03 0.00 < 0.001***	Habitat: Open*Cover: High	0.17	0.21	0.42
(Intercept)0.010.090.93Day Number-0.030.00< 0.001***	Habitat: Water*Cover: High	-0.23	0.38	0.54
Day Number -0.03 0.00 < 0.001*** Troop: Floodplain -1.82 0.08 < 0.001***	(B) Vigilance			
Troop: Floodplain -1.82 0.08 < 0.001***	(Intercept)	0.01	0.09	0.93
Diel: MID -0.06 0.07 0.35 Diel: PM 0.24 0.07 <0.001***	Day Number	-0.03	0.00	< 0.001***
Diel: PM 0.24 0.07 < 0.001*** Habitat: Open -0.76 0.09 < 0.001***	Troop: Floodplain	-1.82	0.08	< 0.001***
Habitat: Open -0.76 0.09 < 0.001*** Habitat: Water -0.64 0.07 < 0.001***	Diel: MID	-0.06	0.07	0.35
Habitat: Water -0.64 0.07 < 0.001*** Cover: High 0.23 0.08 0.004** Habitat: Open*Cover: High -0.56 0.21 0.01**	Diel: PM	0.24	0.07	< 0.001***
Cover: High 0.23 0.08 0.004** Habitat: Open*Cover: High -0.56 0.21 0.01**	Habitat: Open	-0.76	0.09	< 0.001***
Habitat: Open*Cover: High –0.56 0.21 0.01**	Habitat: Water	-0.64	0.07	< 0.001***
······································	Cover: High	0.23	0.08	0.004**
Habitat: Water*Cover: High 1.46 0.21 < 0.001***	Habitat: Open*Cover: High	-0.56	0.21	0.01**
	Habitat: Water*Cover: High	1.46	0.21	< 0.001***

Note: Asterisks indicate statistical significance of *p*-values (* = < 0.05, ** = < 0.01, *** = < 0.001).

collection was observational in the troops' natural habitats and researchers did not come into contact with any of the animals.

3 | RESULTS

Between April and November 2018, WT was followed for a total of 921 h, distributed over 106 full follow days (average length: 8.64 h) and 14 partial follow days (<6 h). FT was followed for a total of

576.5 h, distributed over 63 full follow days (average length: 7.98 h) and 22 partial follow days. The mean break between follows was 2.47 days for WT (range: 1–19 days) and 3.26 days for FT (range: 1–29 days). WT ranged within a total area of 8.7 km², predominantly in areas habitats with high tree coverage (72% of scans were conducted in habitats with more than 10% tree coverage, 9% in areas with less than 10% tree coverage, and 19% at major water sources). FT ranged within a total of 15.6 km², predominantly within open habitats (67% of scans were conducted in habitats with more than 10% tree coverage, and 9% at major water sources). It should be noted that FT significantly shifted their ranging patterns halfway through the field season, accounting for the greater overall size of their range. The reasons for this shift are currently under investigation. The troops' home ranges are shown in Figure 2.

3.1 | Vocalizations and vigilance models

Likelihood Ratio Tests provide very strong evidence that Habituation time (Day Number) was a significant predictor of both the probability and rate of vocalizations, and of the probability of observer-directed vigilance during this study. Of the fixed variables, there is strong evidence that Troop and Diel affected response variables across all three models, and that an interaction between the vegetation variables Habitat and Cover affected the probability of vocalizations and vigilance, but not the rate of vocalizations. These results are summarized in Table 1.

3.1.1 | Results from vocalization hurdle model

The results from the vocalization hurdle model, listed in Table 2, provide very strong evidence that both the probability and rate of vocalizations during scans decreased over habituation time, and were significantly lower in FT than WT. The binomial model results (Table 2A-i demonstrate that vocalizations were more likely to occur later in the afternoon (PM) than at any other time of day and were less likely in habitats with less than 10% tree coverage than the other two habitat types. High ground cover increased the likelihood of vocalizations occurring, particularly in habitats with less than 10% tree coverage. The gamma model results (Table 2A-ii show that vocalization rates decreased significantly over habituation time and were consistently lower in FT, but there is no evidence that any of the other fixed effects influenced vocalization rates. Vocalization data and results from the hurdle model are plotted in Figure 3.

3.1.2 | Results from observer-directed vigilance model

The vigilance model results, also listed in Table 2 (model B), demonstrate very strong evidence that the probability of observer-directed

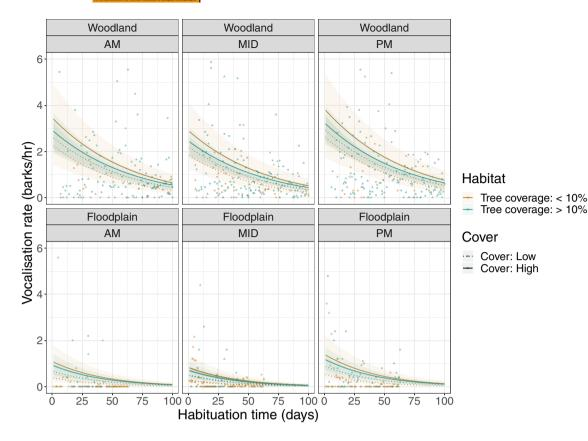


FIGURE 3 Changes in baboon vocalization rates over habituation time (measured in number of full day follows) for the woodland troop (top row) and floodplain troop (bottom row), grouped by time of day. Habitat types are differentiated by color, and ground cover by differently shaped data points and line types.

vigilance occurring during a scan decreased over habituation time and, as with vocalizations, was lower in FT than WT. The results provide strong evidence that observer-directed vigilance was more likely to occur in the late afternoon and in habitats with more than 10% tree coverage than the other two habitat types. High ground cover increased the likelihood of observer-directed vigilance. An interaction effect between habitat variables suggests that vigilance was most likely at water sources with high ground cover, and least likely in habitats with less than 10% tree coverage but high ground cover, compared to other habitat combinations. Vigilance data and results from this model are plotted in Figure 4.

WILEY MARRICAN JOURNAL OF BIOLOGICAL ANTHROPOLOGY

54

3.2 | Terrestriality models

Table 3 summarizes the results from two GLMs, run with (A) vocalization rate and (B) likelihood of observer-directed vigilance as predictors of terrestriality. Both higher vocalization rates and levels of observer-directed vigilance predict a lower likelihood of baboons being on the ground during a scan. Inclusion of fixed variables in the models highlights that FT was more terrestrial than WT, that terrestriality was highest in late afternoon, and that baboons were more terrestrial in habitats with less than 10% tree coverage and at water sources than in habitats with more than 10% tree coverage. High ground cover significantly reduced terrestriality, particularly at water sources and areas with less than 10% tree coverage.

4 | DISCUSSION

We modeled the change in vocalization rates and levels of observerdirected vigilance over several months of habituation of two troops of chacma baboons, demonstrating that both measures declined with cumulative exposure to observers. Both measures also varied predictably by troop, time of day, the openness of the environment and ground cover. Both vocalization rates and observer-directed vigilance had a negative relationship with the likelihood of ground-use by the baboons.

Such models can be used to explore whether, or when, habituation achieves its purpose of allowing focal animals to treat observers as neutral stimuli in their environment. For example, based on daily means from our study, the likelihood of observer-directed vigilance dropped below 5% after 95 days in WT and after 44 days in FT. Although this threshold is somewhat arbitrary, recording and reporting such measures provides a standardized method for accounting for observer presence. By measuring the extent to which observers might be interfering with focal animals' normal activity patterns these indicators can be incorporated into analyses of behavioral data collected from different stages of habituation and from different study troops or sites. Such measurements could also serve as a reminder that observers might never be neutral features in study animals' environments. The growing use of remote sensing tools such as camera traps and activity loggers will shed light on the extent to which animals considered habituated to human observers are exhibiting "natural" behaviors.

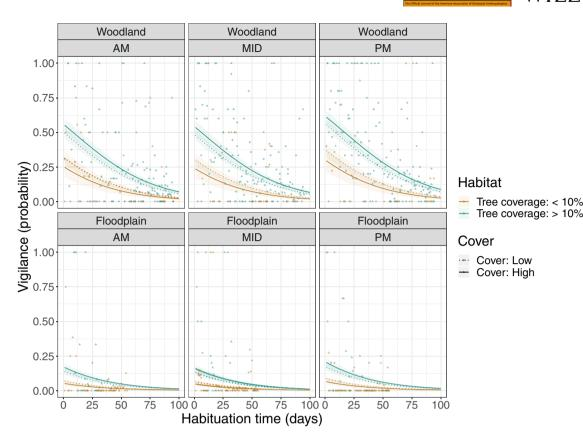


FIGURE 4 Changes in the probability of observer-directed vigilance over habituation time (measured in number of full day follows) for the woodland troop (top row) and floodplain troop (bottom row), grouped by time of day. Habitat types are differentiated by color, and ground cover by differently shaped data points and line types.

Our results also highlight that, even between the two troops in this study, habituation appears to have occurred at guite different rates; both vocalization rates and observer-directed vigilance were consistently lower in FT than WT throughout the study. There are several factors that might be at play here. WT is double the size of FT and it might have taken longer for all individuals in the bigger troop to be exposed to the observers. Furthermore, this study does not account for individual differences in tolerance to humans or risk, which could account for different rates of habituation both within and between troops (Allan et al., 2020). Alternatively, or additionally, difference in vocalizations and vigilance across the troops might reflect how habitat features in their respective home ranges influence their perceived risk of observers. Our results suggest that lower visibility in the predominantly closed habitats of WT increased antipredator behaviors in response to humans amongst these woodland-dwelling baboons compared to those ranging on the floodplain.

This pattern is also reflected within the home range of each troop, with both vocalizations and vigilance more likely to occur in areas where vegetation structure—greater tree density or taller ground cover—reduces visibility. Compared with other vegetation combinations, areas with tree density less than 10% but high ground cover predicted a greater likelihood of vocalizations but lower levels of vigilance, perhaps highlighting how vegetation structure determines the most appropriate responses to perceived risk. When available, trees might serve as lookout points from which to detect and be vigilant of risk, but when they are unavailable, vocalizations might be used to alert others to risk or to prevent separation of the troop in areas of high ground cover (Byrne, 1981).

Our results show that temporal as well as spatial factors mediate risk responses. Across habitat types, baboon vocalizations and vigilance were more likely in the late afternoon than earlier in the day, suggesting that the perceived risk of observers was heightened at this time of day. This might signal an adaptation to avoiding risk from predominantly nocturnal predators. The extant carnivore guild (with the exception of cheetahs) hunt most successfully at night and in crepuscular hours (Treves & Palmqvist, 2007), and many baboon predation events occur at their sleeping sites, to which they would be traveling in the late afternoon (Cowlishaw, 1994; Isbell et al., 2018). The reduction of visibility in twilight hours might also contribute to increases in vocalizations and vigilance towards the end of the day.

It should also be noted that some of the vocalizations recorded in our "bark" sample might in fact have been contact calls rather than alarm barks, as these two types of vocalization are not always clearly distinguishable (Fischer et al., 2001). Whilst we attribute the clear decline in bark rates over habituation time to a reduction in baboons' perceived risk of researcher presence, it is possible that the influence of both habitat type and time of day on vocalization rates might be capturing some effects of those variables on contact calls. For

55

GLM	Estimate	Std. error	p Value
(A) Vocalization rate as predictor			
(Intercept)	0.68	0.06	<0.001***
Vocalization rate	-0.17	0.05	<0.001***
Troop: Floodplain	0.66	0.07	<0.001***
Diel: MID	-0.01	0.05	0.88
Diel: PM	0.43	0.06	<0.001***
Habitat: Open	2.21	0.09	<0.001***
Habitat: Water	2.00	0.06	<0.001***
Cover: High	-0.85	0.06	<0.001***
Habitat: Open*Cover: High	-0.72	0.13	<0.001***
Habitat: Water*Cover: High	-2.13	0.17	<0.001***
(B) Vigilance as predictor			
(Intercept)	0.60	0.06	<0.001***
Vigilance	-0.51	0.24	0.03*
Troop: Floodplain	0.72	0.06	<0.001***
Diel: MID	0.01	0.05	0.82
Diel: PM	0.41	0.06	<0.001***
Habitat: Open	2.21	0.09	<0.001***
Habitat: Water	1.96	0.07	<0.001***
Cover: High	-0.87	0.06	<0.001***
Habitat: Open*Cover: High	-0.77	0.13	<0.001***
Habitat: Water*Cover: High	-2.04	0.18	<0.001***

TABLE 3 Results from GLMs using (A) vocalization rate, and (B) the likelihood of observer-directed vigilance as predictors for the occurrence of terrestrial behavior in baboons during habituation

Note: Asterisks indicate statistical significance of *p*-values (* = < 0.05, ** = < 0.01, *** = < 0.001).

example, baboons may need to make contact calls more frequently in closed environments or towards the evening as they congregate at their sleep sites, and this increase in vocalizations might have been recorded in our counts of barks. However, the fact that observerdirected vigilance is similarly influenced by these variables provides an independent source of evidence for the effects of habitat and diel periods on anti-predator behaviors.

Finally, we consider the relationship between antipredator behaviors and terrestriality. Baboons are a highly terrestrial species but-like most primates-rely on trees for refuge, for example by seeking out trees and cliffs as sleeping sites. Threat from large mammalian carnivores (or perceived threat from human observers) might therefore reduce baboons' time spent on the ground. Terrestriality is of course inextricably linked to habitat structure, and this is clear in the results from our analyses. The Floodplain Troop were found to be significantly more terrestrial than the Woodland Troop, and within each troop's home range the baboons were more likely to be on the ground in areas with minimal tree coverage and lower ground cover. They were also found to be more terrestrial in the late afternoon. This might be explained by baboons' tendency to forage for depletable resources, such as arboreal fruits, in the morning before feeding on less desirable but more abundant foods, such as seeds and grasses, later in the day (Noser & Byrne, 2007).

Beyond these predictable effects of habitat structure and possible consequences of daily routine, our analyses demonstrate that higher levels of antipredator behaviors—vocalizations and vigilance—predict lower occurrence of terrestriality in baboons. These results have implications for the study of both extant and extinct primate species. First, they imply that researchers may perceive a study group to be more arboreal than they really are before the effects of observer-induced fear wear off. And at the other extreme, when primates are well-habituated and observer presence keeps carnivores at bay, this shift in the landscape of fear might inflate the time focal primates spend on the ground. This again questions whether researchers can ever be considered neutral stimuli in their study animals' environments and emphasizes the need for incorporating quantified effects of observer-presence into behavioral studies.

The second set of implications of these results concerns the evolution of terrestriality in certain primate species, including baboons and humans. Although it is common for primates to occasionally come to the ground, particularly during travel, very few non-human species are considered terrestrial or even semiterrestrial (Galán-Acedo et al., 2019). Modern humans are unique among primates in both their obligate terrestriality and bipedalism. There has been more focus on the evolution of bipedality than terrestriality in our lineage, but their origins are not necessarily linked (Harcourt-Smith, 2010; Richmond et al., 2001).

Broad shifts in habitat structure from closed to more open environments have often been postulated as the primary driver of increasingly terrestrial adaptations in hominins and other African terrestrial primates (Dart, 1925, 1949; Harcourt-Smith, 2010; Jablonski, 2005; Senut et al., 2018). In the case of hominins, this "Savannah Hypothesis" has become more nuanced as evidence has emerged that the earliest hominins inhabited areas with relatively high tree coverage (Bobe et al., 2020; White et al., 2009) and that adaptations to arboreality are retained in species of the Australopithecus, Paranthropus, and Homo lineages (Dunmore et al., 2020; Feuerriegel et al., 2017; Richmond et al., 2020; Ruff, 2009; Stern & Susman, 1983; Ward, 2002). Some researchers have suggested that modern human locomotion emerged in a series of distinct shifts from "occasional" to "facultative," and then to "obligate" terrestrial bipedalism, each occurring in different ecological contexts and therefore influenced by separate selective forces (Harcourt-Smith, 2010; Jablonski, 2005). Our study indicates that the landscape of fear should be considered amongst such forces. Alongside changing habitat structure, turnovers in the African carnivore guild would have altered the amount and distribution of risk across certain habitats, particularly as the abundance and diversity of carnivores declined from the Pliocene to the modern day (Treves & Palmqvist, 2007). Our results indicate that reduced risk from terrestrial predators and a consequent rise in time spent on the ground might have helped drive terrestrial traits to fixation in African terrestrial primates, including hominins.

5 | CONCLUSION

In this study, we recorded chacma baboons' vocalizations and observer-directed vigilance over several months to monitor changes in the frequency of their anti-predator responses to humans during habituation, and possible effects on their terrestriality. Our results suggest that vegetation structures which reduce visibility increase perceived risk, and that baboons experience heightened perception of risk later in the day, which might be an adaptive response to avoiding predominantly nocturnal predators. Our results also indicate that, across habitats and times of day, higher levels of antipredator behaviors predict lower chances of baboons spending time on the ground, suggesting that perceived risk reduces terrestriality in baboons. A better understanding of the extent to which substrate-use is determined by risk perception will be significant for incorporating the effects of human presence into studies of primate behavior, and for understanding the origins and evolution of terrestriality - a rare trait amongst primates.

AUTHOR CONTRIBUTIONS

Philippa Hammond: Conceptualization (lead); data curation (lead); formal analysis (lead); investigation (equal); methodology (equal); project administration (equal); visualization (lead); writing – original draft (lead). **Lynn Lewis-Bevan:** Conceptualization (equal); data curation (equal); investigation (equal); methodology (equal); software (equal); writing – review and editing (supporting). **Dora Biro**: Conceptualization (supporting); formal analysis (supporting); investigation (supporting); methodology (supporting); supervision (equal); writing – review and editing (supporting). **Susana Carvalho:** Conceptualization (supporting); formal analysis (supporting); investigation (supporting); methodology (supporting); project administration (equal); resources (equal); supervision (equal); writing – review and editing (equal).

ACKNOWLEDGMENTS

The authors thank the staff of Gorongosa National Park for making this research possible, especially M. Stalmans, J. Denlinger, M. Mutemba, P. Muagura and all the rangers and research assistants who joined us in the field, including Gonsalves Antonio Veronica, Nhampoca Dauce, Ernesto Xavier, Sarvador Simao, Daniel Maveneco, Albano Vasco, Herculano Beca, Sérgio Joao Amaral, Inoque Nicodimo Chai, Laura Bossino, and Zoe Melvin. Thanks also to M. Stalmans for providing baboon troops aerial count data. The authors thank the members of the Paleo-Primate Project Gorongosa: V. Aldeias, Z. Alemseged, W. Archer, M. Bamford, D. Braun, C. Capelli, J. Coelho, J. Ferreira da Silva, J. Habermann, T. Lüdecke, H. Madiguida, F. Martínez, J. Mathe, L. Meira, M. Pinto, M. Stalmans, F. Tátá and R. Bobe for all the collaboration during field work. The authors are most grateful for the vision of Greg Carr and support of the Gorongosa Restoration Project. This work was supported by the Economic and Social Research Council [grant number ES/P000649/1 to P. Hammond], the Oxford Natural Motion Scholarship [grant number SFF1718_OGSMF-NMZ_1123204 to L. Lewis-Bevan], and a Philip Leverhulme Prize [grant number PLP-2016-114 to S. Carvalho]. The authors received additional funding for fieldwork from St. John's College (to L. Lewis-Bevan) and the St Hugh's College Research Fund (to D. Biro) in Oxford. Finally, The authors thank the editorial board members and anonymous reviewers who provided insightful and constructive comments on an earlier version of this article.

CONFLICT OF INTEREST

The authors declare no conflict of interest.

DATA AVAILABILITY STATEMENT

The data collected and analyzed for this study are available from the corresponding author upon reasonable request.

ORCID

Philippa Hammond D https://orcid.org/0000-0001-8238-9790

REFERENCES

- Allan, A., Bailey, A., & Hill, R. (2020). Habituation is not neutral or equal: Individual differences in tolerance suggest an overlooked personality trait. *Science. Advances*, 6(28), eaaz0870. https://doi.org/10.1126/ sciadv.aaz0870
- Allan, A., & Hill, R. (2018). What have we been looking at? A call for consistency in studies of primate vigilance. *American Journal of Physical Anthropology*, 165, 4–22. https://doi.org/10.1002/ajpa.23381
- Altmann, S., & Altmann, J. (1970). Baboon ecology: African field research. University of Chicago Press. https://scholar.google.com/scholar?hl=

57

en&as_sdt=0%2C5&q=

 $altmann+and+altmann+1970+baboon+ecology\&btnG=\#d=gs_cit\&p=\&u=\%2Fscholar\%3Fq\%3Dinfo\%3AANY_WMFx32EJ\%3Ascholar.google.com\%2F\%26output\%3Dcite\%26scirp\%3D0\%26hl%3Den$

- Atkins, J., Long, R., Pansu, J., Daskin, J., Potter, A., Stalmans, M. E., Tarnita, C. E., & Pringle, R. (2019). Cascading impacts of largecarnivore extirpation in an African ecosystem. *Science*, 364, 173–177. https://doi.org/10.1126/science.1205106
- Atuo, F. A., & O'Connell, T. J. (2017). The landscape of fear as an emergent property of heterogeneity: Contrasting patterns of predation risk in grassland ecosystems. *Ecology and Evolution*, 7(13), 4782–4793. https://doi.org/10.1002/ece3.3021
- Barton, R. A., & Whiten, A. (1993). Feeding competition among female olive baboons. Papio anubis. Animal Behaviour, 46(4), 777–789. https://doi.org/10.1006/anbe.1993.1255
- Bobe, R., Manthi, F. K., Ward, C. V., Plavcan, J. M., & Carvalho, S. (2020). The ecology of Australopithecus anamensis in the early Pliocene of Kanapoi. Kenya. Journal of Human Evolution, 140, 102717. https://doi. org/10.1016/j.jhevol.2019.102717
- Bouley, P., Poulos, M., Branco, R., & Carter, N. H. (2018). Post-war recovery of the African lion in response to large-scale ecosystem restoration. *Biological Conservation*, 227, 233–242. https://doi.org/10.1016/ J.BIOCON.2018.08.024
- Byrne, R. (1981). Distance vocalisations of Guinea baboons (Papio papio) in Senegal: An analysis of function. *Behaviour*, 78(3-4), 283-312. https://brill.com/view/journals/beh/78/3-4/article-p283_7.xml
- Campbell, C. J., Aureli, F., Chapman, C. A., Peninsula, R.-F. P., de Yucatan, G., Matthews, K., & Behavior, T. (2005). Terrestrial Behavior of Ateles spp. International Journal of Primatology, 26(5), 1039–1051. https://doi.org/10.1007/s10764-005-6457-1
- Coleman, B. T., & Hill, R. A. (2014). Living in a landscape of fear: the impact of predation, resource availability and habitat structure on primate range use. Animal Behaviour, 88, 165–173. https://doi.org/10.1016/j. anbehav.2013.11.027
- Cowlishaw, G. (1994). Vulnerability to predation in baboon populations. *Behaviour*, 131(3), 293–304. https://doi.org/10.1163/156853994X00488
- Cowlishaw, G. (1997a). Alarm calling and implications for risk perception in a desert baboon population. *Ethology*, 103(5), 384–394. https://doi.org/10.1111/j.1439-0310.1997.tb00154.x
- Cowlishaw, G. (1997b). Trade-offs between foraging and predation risk determine habitat use in a desert baboon population. *Animal Behaviour*, 53(4), 667–686. https://www.sciencedirect.com/science/article/ pii/S0003347296902985
- Dart, R. (1925). Australopithecus africanus the man-ape of South Africa. Nature, 115(2884), 195–199. https://doi.org/10.1038/115195a0
- Dart, R. (1949). The predatory implemental technique of Australopithecus. American Journal of Physical Anthropology, 7(1), 1–38. https://doi.org/ 10.1002/AJPA.1330070103
- Daskin, J. H., Stalmans, M., & Pringle, R. M. (2016). Ecological legacies of civil war: 35-year increase in savanna tree cover following wholesale large-mammal declines. *Journal of Ecology*, 104(1), 79–89. https://doi. org/10.1111/1365-2745.12483
- Dunmore, C. J., Skinner, M. M., Bardo, A., Berger, L. R., Hublin, J.-J., Pahr, D. H., Rosas, A., Stephens, N. B., & Kivell, T. L. (2020). The position of Australopithecus sediba within fossil hominin hand use diversity. *Nature Ecology & Evolution*, 1-8, 911–918. https://doi.org/10. 1038/s41559-020-1207-5
- Enstam, K., & Isbell, L. (2002). Comparison of responses to alarm calls by patas (Erythrocebus patas) and vervet (Cercopithecus aethiops) monkeys in relation to habitat structure. American Journal of Physical Anthropology, 119(1), 3–14. https://doi.org/10.1002/ajpa.10104
- Enstam, K., & Isbell, L. (2004). Microhabitat preference and vertical use of space by Patas monkeys (Erythrocebus patas) in relation to predation risk and habitat structure. *Folia Primatologica*, 75, 70–84. https://doi. org/10.1159/000076265

- Feuerriegel, E. M., Green, D. J., Walker, C. S., Schmid, P., Hawks, J., Berger, L. R., & Churchill, S. E. (2017). The upper limb of homo Naledi. *Journal of Human Evolution*, 104, 155–173. https://doi.org/10.1016/J. JHEVOL.2016.09.013
- Fischer, J., Hammerschmidt, K., Cheney, D. L., & Seyfarth, R. M. (2001). Acoustic features of female Chacma baboon barks. *Ethology*, 107, 33– 54. https://www.eva.mpg.de/documents/Wiley-Blackwell/Fischer_ Acoustic_Ethology_2001_1556033.pdf
- Frid, A., & Dill, L. (2002). Human-caused disturbance stimuli as a form of predation risk. Conservation Ecology, 6(1), 1–16. https://www.jstor. org/stable/26271862
- Galán-Acedo, C., Arroyo-Rodríguez, V., Andresen, E., & Arasa-Gisbert, R. (2019). Ecological traits of the world's primates. *Scientific Data*, 6(1), 55. https://doi.org/10.1038/s41597-019-0059-9
- Gaynor, K., Brown, J., Middleton, A., Power, M., & Brashares, J. (2019). Landscapes of fear: Spatial patterns of risk perception and response. *Trends in Ecology and Evolution*, 34, 355–368. https://www. sciencedirect.com/science/article/pii/S0169534719300199
- Gorini, L., Linnell, J. D. C., May, R., Panzacchi, M., Boitani, L., Odden, M., & Nilsen, Erlend. B. (2011). Habitat heterogeneity and mammalian predator-prey interactions. *Mammal Review*, 42(1), 55–77. https://doi.org/ 10.1111/j.1365-2907.2011.00189.x
- Harcourt-Smith, W. (2010). The first hominins and the origins of bipedalism. Evolution: Education and Outreach, 3(3), 333–340. https://doi.org/ 10.1007/s12052-010-0257-6
- Hill, R. A., & Weingrill, T. (2007). Predation risk and habitat use in Chacma baboons (Papio hamadryas ursinus). In *Primate anti-predator strategies* (pp. 339–354). Springer. https://doi.org/10.1007/978-0-387-34810-0_16
- Isbell, L., Bidner, L., Van Cleave, E., Matsumoto-Oda, A., & Crofoot, M. (2018). GPS-identified vulnerabilities of savannah-woodland primates to leopard predation and their implications for early hominins. *Journal* of Human Evolution, 118, 1–13. https://www.sciencedirect.com/ science/article/pii/S0047248417304657
- Isbell, L., & Young, T. (1993). Human presence reduces predation in a freeranging vervet monkey population in Kenya. *Animal Behaviour*, 45, 1233–1235. https://psycnet.apa.org/record/1993-44299-001
- Jablonski, N. (2005). The Rise and Fall of a Primate Genus. Cambridge University Press.
- Jack, K. M., Lenz, B. B., Healan, E., Rudman, S., Schoof, V. A. M., & Fedigan, L. (2008). The effects of observer presence on the behavior ofCebus capucinus in Costa Rica. *American Journal of Primatology*, 70(5), 490–494. https://doi.org/10.1002/ajp.20512
- Jaffe, K. E., & Isbell, L. (2009). After the fire: Benefits of reduced ground cover for Vervet monkeys (Cercopithecus aethiops). American Journal of Primatology, 71, 252–260. https://doi.org/10.1002/ajp.20644
- Johns, B. G. (1996). Responses of chimpanzees to habituation and tourism in the Kibale Forest. *Uganda. Biological Conservation*, 78(3), 257–262. https://doi.org/10.1016/S0006-3207(96)00044-4
- Kahle, D., & Wickham, H. (2013). Ggmap: Spatial visualization with ggplot2. *The R Journal.*, *5*(1), 144.
- Kummer, H. (Hans). (1997). In quest of the sacred baboon: A scientist's journey. Princeton University Press. https://books.google.co.uk/books?hl= en&lr=&id=A6w69c2y1MIC&oi=fnd&pg=PR11&dq=Kummer,+H.+(1995).+ln+Quest+of+the +Sacred+Baboon.+Princeton,+NJ:+Princeton+University+Press&ots=

jpCbIMh_Y0&sig=MOyDaitI3QcW0L33nSqy2dl51qw&redir_esc=y#v= onepage&q&f=false

- Laundré, J. W., Hernández, L., & Altendorf, K. B. (2001). Wolves, elk, and bison: Reestablishing the "landscape of fear" in Yellowstone National Park, U.S.A. Canadian Journal of Zoology, 79(8), 1401–1409. https:// doi.org/10.1139/z01-094
- Lima, S. (1998). Nonlethal effects in the ecology of predator-prey interactions. Bioscience, 48(1), 25–34. https://www.jstor.org/stable/1313225
- McLennan, M. R., & Hill, C. M. (2010). Chimpanzee responses to researchers in a disturbed forest-farm mosaic at Bulindi, western

26927691, 2022, 1, Downloaded from https://onlinelibrary.wiley.com/doi/10.1002/ajpa.24567 by Cochrane Portugal, Wiley Online Library on [24/11/2022]. See the Terms

and Conditions (https://onlinelibrary.wiley.com/term:

and-conditions) on Wiley Online Library for rules of use; OA articles are governed by the applicable Creative Commons

Uganda. American Journal of Primatology, 72(10), 907–918. https://doi.org/10.1002/ajp.20839

- Mourthé, Í. M. C., Guedes, D., Fidelis, J., Boubli, J. P., Mendes, S. L., & Strier, K. B. (2007). Ground use by northern muriquis (Brachyteles hypoxanthus). American Journal of Primatology, 69(6), 706–712. https://doi.org/10.1002/ajp.20405
- Noser, R., & Byrne, R. W. (2007). Travel routes and planning of visits to out-of-sight resources in wild chacma baboons. *Papio ursinus. Animal Behaviour*, 73(2), 257–266. https://doi.org/10.1016/J.ANBEHAV. 2006.04.012
- Nowak, K., le Roux, A., Richards, S. A., Scheijen, C. P. J., & Hill, R. A. (2014). Human observers impact habituated samango monkeys' perceived landscape of fear. *Behavioral Ecology*, 25(5), 1199–1204. https://doi. org/10.1093/beheco/aru110
- Pebesma, E. (2018). Simple features for R: Standardized support for spatial vector data. R Journal, 10(1), 439–446. https://doi.org/10.32614/RJ-2018-009
- R Core Team. (2020). R: A language and environment for statistical computing. Foundation for Statistical Computing. https://www.r-project.org/
- Rasmussen, D. R. (1983). Correlates of patterns of range use of a troop of yellow baboons (Papio cynocephalus). II. Spatial structure, cover density, food gathering, and individual behaviour patterns. Animal Behaviour, 31(3), 834–856. https://doi.org/10.1016/S0003-3472(83) 80240-1
- Richmond, B., Begun, D., & Strait, D. (2001). Origin of human bipedalism: The knuckle-walking hypothesis revisited. American Journal of Physical Anthropology, 116(S33), 70–105. https://doi.org/10.1002/ajpa.10019
- Richmond, B., Green, D., Lague, M., Chirchir, H., Behrensmeyer, A., Bobe, R., Bamford, M. K., Griffin, N. L., Gunz, P., Mbua, E., Merritt, S. R., Pobiner, B., Kiura, P., Kibunjia, M., Harris, J. W. K., & Braun, D. R. (2020). The upper limb of Paranthropus boisei from lleret, Kenya. Journal of Human Evolution, 141, 102727. https://doi.org/10. 1016/j.jhevol.2019.102727
- Ruff, C. (2009). Relative limb strength and locomotion in Homo habilis. American Journal of Physical Anthropology, 138(1), 90–100. https://doi. org/10.1002/AJPA.20907
- Samuni, L., Mundry, R., Terkel, J., Zuberbühler, K., & Hobaiter, C. (2014). Socially learned habituation to human observers in wild chimpanzees. *Animal Cognition*, 17(4), 997–1005. https://doi.org/10.1007/s10071-014-0731-6
- Schaller, G. (1962). The ecology and Behavior of the mountain gorilla. University of Wisconsin.
- Senut, B., Pickford, M., Gommery, D., & Ségalen, L. (2018). Palaeoenvironments and the origin of hominid bipedalism. *Historical Biology*, 30(2), 284–296. https://doi.org/10.1080/08912963.2017.1286337
- Souza-Alves, J. P., Mourthe, I., Hilário, R. R., Bicca-Marques, J. C., Rehg, J., Gestich, C. C., Acero-Murcia, A. C., Adret, P., Aquino, R., Berthet, M., Bowler, M., Calouro, A. M., Canale, G. R., Cardoso, N. d. A., Caselli, C. B., Cäsar, C., Chagas, R. R. D., Clyvia, A., Corsini, C. F., ... Barnett, A. A. (2019). Terrestrial Behavior in Titi monkeys (Callicebus, Cheracebus, and Plecturocebus): Potential correlates, patterns, and differences between genera. *International Journal of Primatology*, 40(4– 5), 553–572. https://doi.org/10.1007/s10764-019-00105-x

- Stalmans, M., & Beilfuss, R. (2008). Landscapes of the Gorongosa National Park. Report prepared for Gorongosa Research Centre, Gorongosa National Park.
- Stalmans, M., Peel, M., & Gonçalves, D. (2018). 2018. Aerial wildlife count of the Parque Nacional da Gorongosa. https://gorongosa.org/wpcontent/uploads/2020/08/gorongosaaerialwildlifecount2018_report_ december2018.pdf
- Stern, J. T., & Susman, R. L. (1983). The locomotor anatomy of Australopithecus afarensis. American Journal of Physical Anthropology, 60(3), 279–317. https://doi.org/10.1002/AJPA.1330600302
- Tinley, K. L. (1977). Framework of the Gorongosa ecosystem. DSc thesis, University of Pretoria, Pretoria. http://hdl.handle.net/2263/24526.
- Treves, A., & Palmqvist, P. (2007). Reconstructing hominin interactions with mammalian carnivores (6.0–1.8 ma). In *Primate Anti-Predator Strategies* (pp. 355–381). Springer US. https://doi.org/10.1007/978-0-387-34810-0_17
- Tutin, C. E. G., & Fernandez, M. (1991). Responses of wild chimpanzees and gorillas to the arrival of primatologists: Behaviour observed during habituation. In *Primate responses to environmental change* (pp. 187– 197). Springer Netherlands. https://doi.org/10.1007/978-94-011-3110-0_10
- van Schaik, C. P., van Noordwijk, M. A., Warsono, B., & Sutriono, E. (1983). Party size and early detection of predators in sumatran forest primates. *Primates*, 24(2), 211–221. https://doi.org/10.1007/BF02381083
- Ward, C. (2002). Interpreting the posture and locomotion of Australopithecus afarensis: Where do we stand? American Journal of Physical Anthropology, 119(S35), 185–215. https://doi.org/10.1002/ AJPA.10185
- White, T., Asfaw, B., Beyene, Y., Haile-Selassie, Y., Lovejoy, C., Suwa, G., & WoldeGabriel, G. (2009). Ardipithecus ramidus and the paleobiology of early hominids. *Science*, 326(5496), 64–86. http://science. sciencemag.org/content/326/5949/64.short
- Wickham, H. (2009). ggplot2. Springer. https://doi.org/10.1007/978-0-387-98141-3
- Williamson, E., & Feistner, A. (2003). Habituating primates: Processes, techniques, variables and ethics. Field and laboratory methods in primatology: A practical guide. Cambridge University Press (pp. 23–59). https://books.google.com/books?hl=en&lr=&id=9VsYBdd8KCYC&oi=fnd&pg=PA25&dq=Habituating+primates:+processes,+techniques,+variables+and+ethics+ELIZABETH+A.+WILLIAMSON1 +AND+ANNA+T.+C.+FEISTNER+2&ots=5KCzsbFDek&sig=BKTF9CtbZBOVuYTMVYiFMUqzT3o

How to cite this article: Hammond, P., Lewis-Bevan, L., Biro, D., & Carvalho, S. (2022). Risk perception and terrestriality in primates: A quasi-experiment through habituation of chacma baboons (*Papio ursinus*) in Gorongosa National Park, Mozambique. *American Journal of Biological Anthropology*, 179(1), 48–59. <u>https://doi.org/10.1002/ajpa.24567</u>